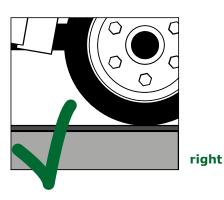
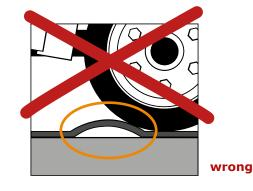


# **GUIDELINES FOR TRAFFICABILITY**

## of BELMONDO® Basic, Classic, Trend, Kingsize Cover, Walkpro, Paddock, Horsewalker, Motion, Flix







## **Prerequisites:**

#### • Tyres:

Vehicle weight, tyre width and required tyre pressure are all related. Therefore, the **required inflation pressure of the authorized tyres** is: **maximum 4 bar** 



#### Subsurface:

• maximum slope: 2 %



## **General framework:**

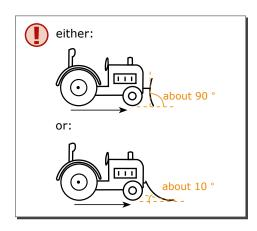
#### Driving mode:

- maximum speed = half walking speed (about 2 km/h)
- no abrupt steering actions, do not steer while standing still
- slow accelaration and gentle braking

#### The mat edges must be protected at the beginning and at the end of the alley!

### Mobile manure removal:

- the cleaning blade edge must be equipped with a rubber lip
- operation only with lowest resting pressure
- the cleaning blade is positioned either vertically or very flat on the surface





07/2016