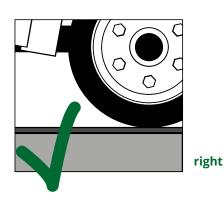
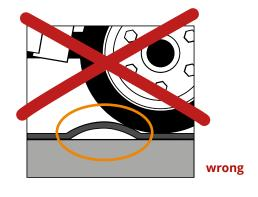


VEHICLE TRAFFIC SPECIFICATIONS

For BELMONDO® Basic, Classic, Trend, Kingsize Cover, Walkpro, Paddock, Horsewalker, Motion, Step





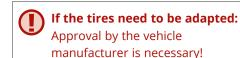


Prerequisites:

▶ Tires:

Vehicle weight, tire width and required tire pressure are all related.

Therefore, the **required tire pressure** of the authorized tires is: **max. 2.5 bar**



▶ Ground:

 Maximum slope: 2% (only BELMONDO® Step: up to 10%)



General framework:

Driving mode:

- Maximum speed = half walking speed (approx. 2 km/h)
- No abrupt steering actions, do not steer while standing still
- Slow accelaration and gentle braking
- ▶ The mat edges must be protected at the beginning and at the end of the alley!

Especially for BELMONDO® Step:

BELMONDO® Step is compatible with vehicle traffic **up to a max. 10% slope** with standard equipment, e.g. farm yard loader or tractor.

Notice:

- Only drive straight / do not steer any radius
- Do NOT accelerate or brake suddenly on the mat

